

## Conference Call Q3-2015/2016

GEROLD LINZBACH, CEO I DIRK KALIEBE, CFO

February 10, 2016

# ON THE RIGHT TRACK






## On the right track



- **Heidelberg is on track** the improvement in results due to the strategic realignment is becoming increasingly clear. Further progress was also made in Q3
- **Services** Business: (external) growth and solid margins
- **Equipment** Business:
  - **Sheetfed** margins not yet within target range
  - Expansion of **Digital** Business: Successful launch of new products
- **Digitization** key focus at drupa show



## Key figures 9m 2015/16 – significant improvement



## **Comment**

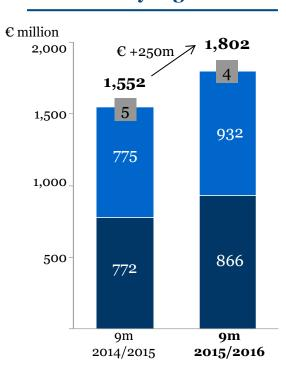
in € million	9m 14/15	9m 15/16	$\Delta pY$
Order intake	1,780	1,904	+7%
Sales	1,552	1,802	+16%
EBITDA	80	119	+49%
EBIT before Special items	29	65	+36
Special items	-72	-24	
Financial result	-49	-42	+7
Net result before taxes	-92	0	+92
Net result after taxes	-95	-7	+88
Free cash flow	-16	-37	-21
Net debt	250	282	+32
Leverage	1.6	1.2	

- Improved **order intake** (FX € 98m); order **backlog** of €586m
- **Sales** increased fx adjusted (FX € +93m) by around 10%
- **EBITDA** improved to € 119m
- Special items for last year's portfolio optimization; real estate sale will be booked in Q4
- Earnings before taxes and Net result improved significantly
- Positive **net result** in Q3
- Free Cashflow at € -37m, incl. PSG acquisition and portfolio optimization
- **Leverage** incl. PSG acquisition significantly below target level of <2x

## Solid profitability in HDS, HDE not yet satisfying



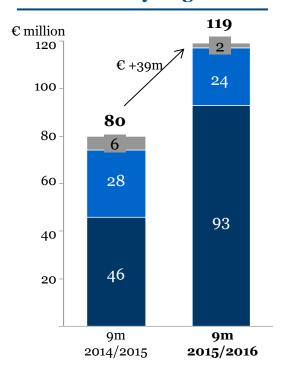
#### Sales by segment



HD Equipment

HD Services

#### **EBITDA** by segment



HD Financial Services

#### **Comment**

- Higher sales volume in both segments due to good order backlog. Especially North America, Europe and Asia with higher sales contribution.
- **HD Equipment** suffers from weak market performance (China, Brazil)
- **HD Services** benefits from the implemented portfolio measures and margin improvements.
- 9m: Sales split almost 50%:50% between **Equipment and Services**

## Outlook for FY 2015/2016





#### - EBITDA-margin improvement to >8% (fx-adjusted; comparable 2014/15: 6%)

- Based on:
  - more profitable product portfolio
  - improved cost basis -> core business sheetfed to be further optimized
  - newly acquired PSG business to be integrated -> positive earnings impact expected for 2016/17
- HD Equipment 4-6% EBITDA-margin, HD Services 9-11% EBITDA-margin
- Improved financial result
- Positive net result



#### FX adjusted sales growth of 2-4%

- Strategic reorientation strengthens fields of profitable growth
- Growth mainly driven by consolidation of PSG and solid order development
- Sales volume in HY2 > HY1

## Financial highlights 9m-2015/2016



#### Strategic reorientation is taking effect

- → Solid order situation, after 9 months + 7% against prior year
- → Sales after 9 months up 16% at around € 1.8bn (PY € 1.55bn)
- →Operating result after 9 months improves to € 119m; net result before tax break-even
- → HD Equipment not yet within targeted EBITDA margin range of 4-6% as a result of regional weakness, especially in China
- → HD Services within targeted EBITDA margin range of 9-11%

#### Balance sheet structure improved

- → Equity ratio at 15% (from 8% at the beginning of the year)
- → Leverage incl. PSG acquisition with 1.2 significantly below target level
- → Net debt financed until CY 2022

#### Outlook for FY 2015/2016 unchanged

- → HD Equipment 4-6% margin, HD Services 9-11% margin: Group EBITDA margin > 8%
- →FX adjusted revenue growth of 2-4%



# BACKUP



### Balance sheet



> Assets	FY 2015	FY 2015	FY 2016	> Equity and liabilities	FY 2015	FY 2015	FY 2016
Figures in mEUR	31-12-2014	31-03-2015	31-12-2015	Figures in mEUR	31-12-2014	31-03-2015	31-12-2015
Fixed assets	724	735	730	Equity	203	183	338
Current assets	1.443	1.465	1.367	Provisions	1.055	1.055	843
thereof inventories	747	637	674	thereof provisions for pensions	619	605	452
thereof trade receivables	263	335	308	Other Liabilities	932	975	939
thereof receivables from customer financing	85	82	66	thereof trade payables	199	171	194
thereof liquid assets (incl. marketable sec. afs)	221	286	205	thereof financial liabilities	471	542	487
Def tax assets, prepaid expenses, other	88	93	99	Def. tax liabilities, deferred income	67	79	76
thereof deferred tax assets	54	62	62	thereof deferred tax liabilities	8	10	10
thereof deferred income	19	18	15	thereof deferred income	59	69	66
Total assets	2.256	2.293	2.195	Total equity and liabilities	2.256	2.293	2.195
				Equity ratio	9%	8%	15%
				Net debt	250	256	282

<sup>\*</sup> As of December 31, 2015 a discount rate of 2.9 percent (Mar 31, 2015: 1.7 percent) was used to determine actuarial gains and losses for domestic entities

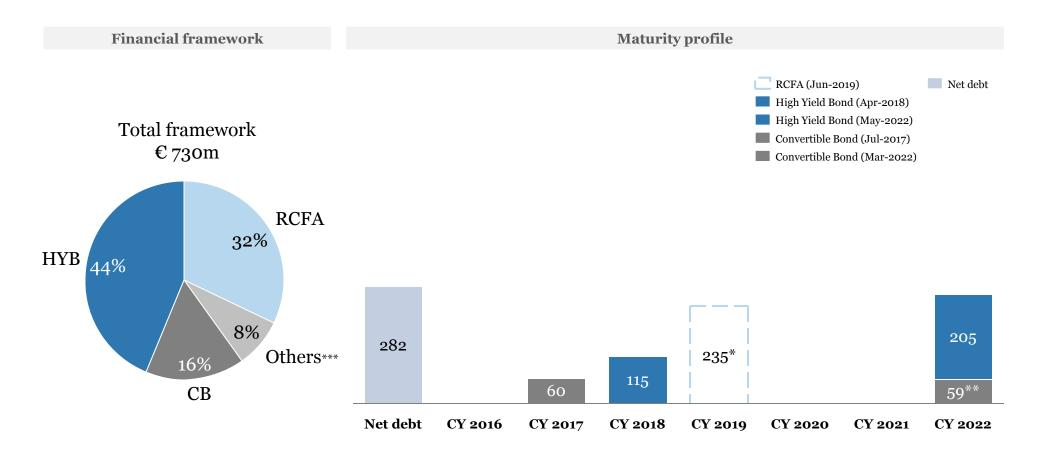
## Key figures Q3 2015/16



in € million	Q3 14/15	Q3 15/16
Order intake	613	581
Sales	556	640
EBITDA	27	40
EBIT before Special items	10	22
Special items	-55	-3
Financial result	-16	-12
Net result before taxes	-60	8
Net result after taxes	-53	7
Free cash flow	14	<b>-7</b>
Net debt	250	282
Leverage	1.6	1.2

## Financial framework: Revolving credit facility extended





<sup>\*\*\*</sup> Other / amortizing instruments not shown in maturity profile



© Heidelberger Druckmaschinen AG 10

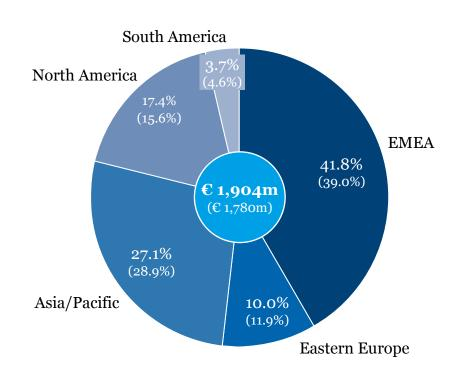
<sup>\*</sup> Initial volume € 250m, amortizing to € 235m in 2019

<sup>\*\*</sup>CB Put Option in 2020

## Order intake – regional split



#### Order intake 9m 2016 (9m 2015)



### Financial Calendar



	Date
Final Figures FY2015/2016 Capital markets day at drupa	June 8, 2016
AGM FY 2015/2016	July 28, 2016
Release of the figures for the first quarter 2016/2017	August 10, 2016
Release of the figures for the second quarter 2016/2017	November 9, 2016
Release of the figures for the third quarter 2016/2017	February 9, 2017

#### Disclaimer



This document was drawn up by Heidelberger Druckmaschinen AG (the "Company") solely for information purposes. All recipients must treat it as confidential and must not distribute it, pass it on or make it accessible to third parties by any other means.

The information contained in this document has not been independently verified. The information and opinions provided do not constitute any guarantee or representation whatsoever, either explicit or implied. No assumptions should be made as to the appropriateness, accuracy, completeness or correctness of the information and opinions contained herein.

Any forward-looking statements included in this document reflect the management's current opinions / knowledge relating to specific future events and their financial impact. Various factors (for example influencing the economic, legal, regulatory or competitive situation or requiring any involvement of employees and their representatives) may result in the actual results differing significantly from the ones expected or implied based on these statements.

The Company shall not be obliged to adapt any of the forwardlooking statements contained herein to future events or developments. Further-more, neither the Company nor any of its affiliates / subsidiaries or the respective legal representatives shall be liable in any way whatsoever (whether due to negligence or any other reason) for losses or costs of any kind that are incurred as a result of using this document or its contents, or that result in any other way in connection with this document.

This document does not represent an offer or a request to acquire shares or financial instruments issued by the Company or any of its affiliates, nor does it form part of any such offer or request. Neither this document nor any part thereof shall form the basis for any kind of contract or obligation, or serve as a basis of trust in this connection.

Reference is hereby made to the legal prohibitions of the German Securities Trading Act (WpHG) in § 14 (insider trading) and § 20a (market manipulation). This reference does not imply that any details contained in this document represent insider information.

The information in this document should not be taken out of context. The above also applies to all verbal details provided in connection with the document.